

LOW-GLARE LED DOWN LIGHT ROUND RECESSED REGRESSED LENS 4"





Description:

Durable airtight aluminum body with etched white PMMA diffuser lens for low glare. 1%-100% dimming capability. This general application light fixture features a 9/12 watt LED module that maintains Uniform intensity producing up to 747 lumens; with a typical CRI of 80/90. The fixture lens provides 100° beam spread Includes two spring loaded clips to attached to any ceiling material

Model: DNLRR1211045CLB

Optical:

CCT: 2700 /3000 / 3500 / 4000 / 5000 5CCT Lumen out put: 765LM @ 9W 1020LM @12W

Lumen Efficacy:85LM/WLED Type:SMD2835CRI:80Ra/90Ra

Electrical:

Rated Power: 9W / 12W
Input voltage: AC120V / 60Hz

Beam angle: 100°

Power factor/THD/PE: >90% /<30 /70%

Life:

Lumen maintenance: 50,000 Hrs. Warranty: 2 Years

General:

Dimmable Solution: Triac IP: IP44

Operating temperature: -20C~+40C
Storage temperature: -40C~+85C
Finish color Availability: White
Certification: cETLus













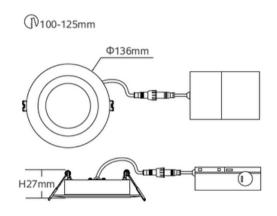


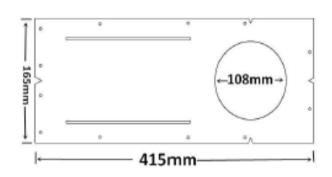


LOW-GLARE LED DOWN LIGHT ROUND RECESSED REGRESSED LENS 4"

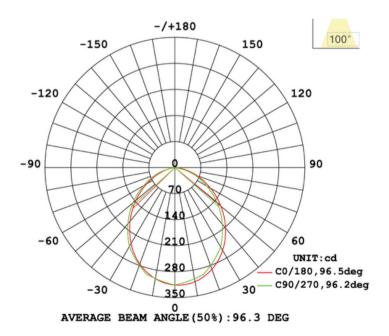


PRODUCT SIZE:






POLAR CURVES WIDE DISTRIBUTION



AVERAGE AND CENTER E FIGURE



Note: The Curves indicate the illuminated area and the average illumination when the luminaire is at different distance



LOW-GLARE LED DOWN LIGHT ROUND RECESSED REGRESSED LENS 4"



INSTALLATION PROCESS:

